
Add Talk Groups

TOT (Radio Timeout Timer) Must be set to 180s

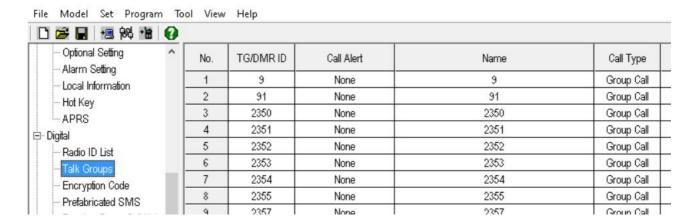
CPS – Optional Settings – Other



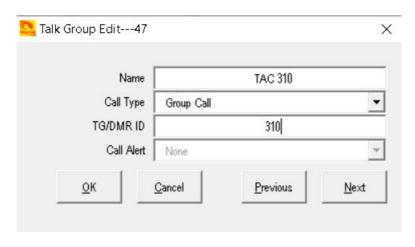
TX Permit = Same, Channel Free, Different Color Code - "Never set to Always"



1st you need to add the Talk Group to TALK GROUPS as a GROUP CALL



Double click the next empty line and fill in



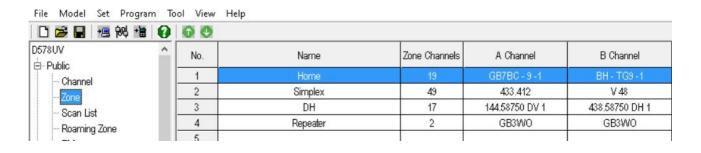
(907 - Group Call) (91 - Group Call) (4000 - Group Call)

Save by clicking OK

Make up a channel for each Talk Group you wish to use.



Add each channel to a Zone List.



Available Channel			Zone Channel Member		
1	GB3BR	^	90	BH - TG9 -1	
2	GB3IW		91	BH - TG9 -23510	
3	GB3WO		92	BH - TG9 -2	
8	Hot 31489)	> 93	BH - TG9 -4000	
9	Hot 3148		96	GB7BC - 9 -1	

Save Codeplug Send Codeplug to radio

Turn radio to required ZONE and channel.

TX to open that Talk Group.

Now you can TX and RX in that Talk Group.

4000 - "Group Call" Disconnect from TG

Brandmeister World Wide Talk Groups

Add Talkgroup via Keypad

http://tiny.cc/AnytoneDMR